Professional Series - Background Music Ceiling Speaker



Key Features:

- Extremely wide 150° coverage
- Smooth frequency response
- · Components:
 - 4.5 inch (115 mm) woofer, injection molded graphite cone with butyl rubber surround
 - 0.5 inch (12 mm) polycarbonate tweeter for extended response
- · Control 24C Micro is 8 ohms and handles 15W
- Control 24CT Micro includes 9W multi-tap transformer for 70V/100V systems
- Shallow 4-inch (100 mm) depth
- Packaged with grille, backcan and tile rails for fast installation and easy dealer stocking



Description:

The Control 24C Micro and Control 24CT Micro are compact in-ceiling speakers, providing full, high quality sound for background music and music-plus-paging systems. These speakers are ideally suited for a wide variety of applications, from restaurants and specialty retail stores to professional offices and airports. Low distortion and a smooth, natural frequency response make the Control 24C/CT Micro ideal for medium volume business music systems as well as for the medium to low SPL segments of larger or louder systems. Low frequency output can be augmented with the addition of one of the Control Contractor subwoofer models. Similar mid/high frequency voicing to other JBL Control Contractor loudspeakers can, in many systems, allow for mixing and matching of models within zones without requiring separate equalization.

Installation of the Control 24C/CT Micro is quick and easy. The loudspeaker is packaged with the backcan, grille, support backing bracket and tile rails. In addition, optional new construction brackets are available. The entire installation can be accomplished without requiring access above the ceiling. A template is provided for marking the cutout. An innovative C-shaped support backing plate can be installed from below through the cutout to reinforce the top of the ceiling material. Tile bridge rails are included which can be screwed onto the C-plate to extend support to the T-channel grid in suspended ceiling installations. After the speaker is fitted through the cutout, it is held securely in place via mounting tabs which tighten onto the C-plate, if used, or directly onto the ceiling material.

The Control 24C/CT Micro backcan is made of formed steel and the speaker is suitable for use in air handling spaces per UL2043. An attachment loop is provided on the backcan for cabling. A seismic tab is provided as a secondary support. The Control 24C/CT Micro trim and baffle are paintable to match any decor.

Specifications:

Cuotom	
System	0511- 05141-
Frequency Range ¹	85 Hz – 25 kHz
Power Capacity ² (24C Micro)	30 Watts Continuous Program Power 15 Watts Continuous Pink Noise
Nominal Sensitivity ³	86 dB SPL @ 1 m (3.3 ft)
Crossover Frequency	3.5 kHz
Rated Maximum SPL	Control 24C Micro: 98 dB @ 1 m (3.3 ft) Control 24CT Micro: 94 dB @ 1 m (3.3 ft), 9W tap
Nominal Impedance (24C Micro)	7.1 ohms
Transformer Taps (24CT Micro)	70V: 9W, 4W, 2W, 1W & 0.5 W taps 100V: 9W, 4W, 2W, 1W taps
Transducers	
Low Frequency	115 mm (4.5 in) IMG (injection molded graphite), 24 mm (1 in) voicecoil
High Frequency	12 mm (0.5 in) polycarbonate
Physical	
Enclosure	Backcan : Formed steel Baffle/Rim: Medium impact polystyrene, fire rated UL94V-0 Secondary Attachment Point: Included
Termination	Screw-down terminals, touch-proof, UL, CE and VDE rated, outside of backcan
Safety Agency Rating	Suitable for use in air handling spaces per UL1480, UL2043, NFPA90 & NFPA 70. S7232/UL Listed, Signaling Speaker. Transformer UL registered per UL1876. In accordance with IEC60849/EN60849
Outside Dimensions	106 x 195 mm (4.2 x 7.7 in)
(H x Dia)	105 mm (4.1 in) front of ceiling tile to back of the backcan
Cutout Size	167 mm (6.6 in)
Net Weight (each)	24C Micro: 1.6 kg (3.6 lb) 24CT Micro: 2.0 kg (4.4 lb)
Shipping Weight (pair)	24C Micro: 3.6 kg (7.9 lb) 24CT Micro: 4.4 kg (9.7 lb)
Included Accessories	C-shaped support backing plate 2 tile support rails (fits both 2 ft and 600 mm tiles) Cutout template, cardboard
Optional Accessories	» MTC-24TR trim ring for retrofit installations » MTC-24NC optional new construction bracket, flat » MTC-24MR optional mud ring construction bracket

¹ Measured in half-space (flush mounted in ceiling) at 1W @ 1m from 200 Hz to 3 kHz.

Changes introduced into existing products without notice are an expression of that philosophy.

² Continuous Pink Noise rating is IEC-shaped pink noise with a 6 dB crest factor for 100 hours continuously. Continuous program power is a conservative expression of the system's ability to handle normal speech and music program material and is defined as 3 dB above the Continuous Pink Noise Rating.

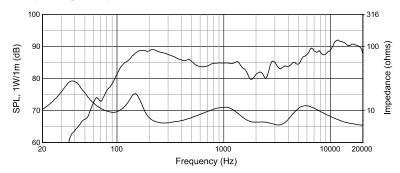
³ Half-space (in ceiling), averaged 100 Hz to 10 kHz.

JBL continually engages in research related to product improvement.

Professional Series - Background Music Ceiling Speaker

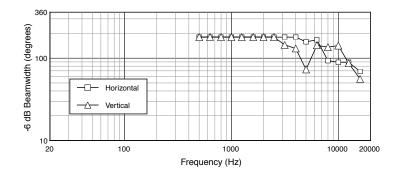


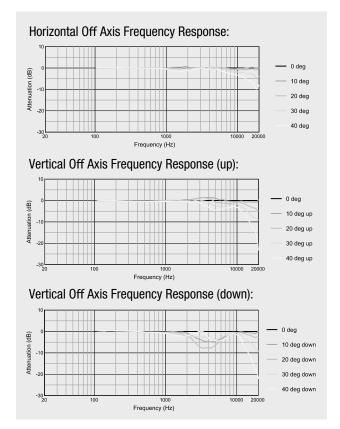
Frequency Response:



On axis in half-space (2pi, flush mounted in ceiling); Thru (8 W), with Input Impedance

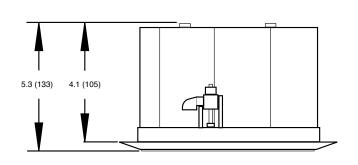
Beamwidth vs. Frequency:

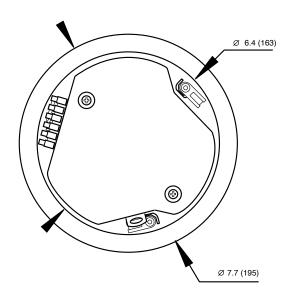




Mounting Dimensions:

Dimensions in inches (mm)

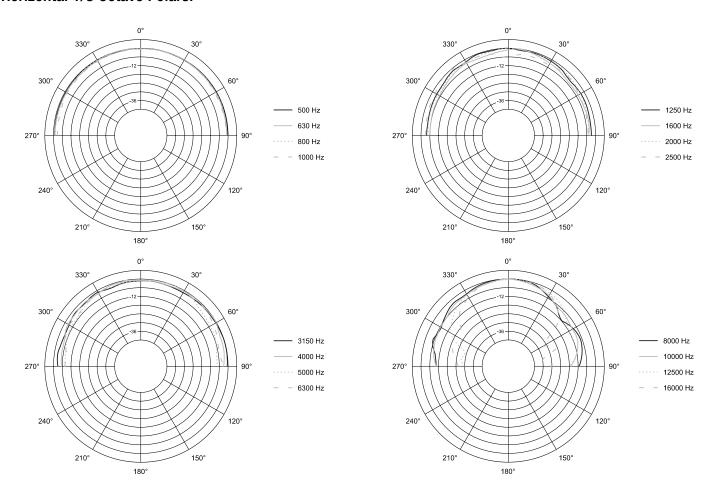




Professional Series - Background Music Ceiling Speaker



Horizontal 1/3 Octave Polars:



Architectural Specifications:

The loudspeaker shall be of in-ceiling design, consisting of a 114 mm (4.5 in) low frequency transducer, a 12 mm (0.5 in) tweeter, and frequency dividing network installed in an integral ported enclosure. The low frequency voice coil shall be 24 mm (1 in) in diameter and the cone shall be of lightweight injection molded graphite.

Performance specification of a typical production unit shall be as follows: Measured sensitivity (SPL at 1m [3.3 ft] with 2.83V input, averaged from 100 Hz to 10 kHz) shall be at least 86 dB-SPL. Usable frequency response shall extend from 85 Hz to 25 kHz (10 dB below rated sensitivity) with no external equalization. Rated power for 8 ohm unit shall be at least 15 watts continuous pink noise power, defined as conforming to international standard IEC 268-5 (shaped pink noise with peak-to-average ratio of 6 dB) for a period of 100 continuous hours.

The speaker shall have a nominal conical polar coverage pattern of 150 degrees (at -6 dB point), averaged 500 Hz to 10 kHz, and shall hold the same consistent polar coverage pattern when averaged in the intelligibility frequency band from 1 kHz to 4 kHz.

The backcan shall be constructed of formed steel and the baffle of UL94V-0 fire rated medium impact polystyrene. An agency-rated enclosed-terminal wiring block shall be provided on the side of the backcan to allow positive screw-down connection of wiring.

The system shall include a support backing plate to reinforce the ceiling material and tile support rails for use on either 2 ft or 600 mm suspended ceiling tiles, and which can be installed from beneath the ceiling tile.

Overall front face diameter shall not exceed 195 mm (7.7 in) and overall depth from the bottom of the ceiling shall not exceed 105 mm (4.1 in).

Control 24C Micro: Nominal impedance shall be 8 ohms. The loudspeaker shall weigh no more than 1.6 kg (3.6 lb).

Control 24CT Micro: The loudspeaker shall be equipped with transformer for use in either 70.7V or 100V distributed-line speaker systems, with taps selectable by connecting the input wire to the selected enclosed wiring block terminal. Taps shall be nominally 9W @ 70V, 4W @ 70V (9W @ 100V), 2W @ 70V (4W @ 100V), 1W @ 70V (2W @ 100V) and 0.5W @ 70V (1W @ 100V). The loudspeaker shall weigh no more than 2.0 kg (4.4 lb).

The loudspeaker shall be the JBL Model Control 24C Micro (Control 24CT Micro).

Professional Series – Background Music Ceiling Speaker



Vertical 1/3 Octave Polars:

